

Innovative thinking...

Electro-Voice has a long track record of important loudspeaker innovations. While other speaker manufacturers ramble on and on about their products. just remember that a lot of the technology they use was invented by Electro-Voice.

For example: Other speaker manufacturers often talk about their "constant-directivity" or "CD" horns. Electro-Voice invented and patented CD horns and ours do the job right. accurately spreading the full range of music and speech across their coverage pattern. Electro-Voice "firsts" such as flat-wire voice coils, pure titanium compression driver diaphragms, and equalized crossover networks set the technology pace for the industry.



Electro-Voice is one of the world's largest manufacturers of premium loudspeaker



Electro-Voice Constant-directivity horns maintain their coverage patterns throughout their frequency range. Other CD horns often collapse coverage in the vertical plane at high frequencies.

...in every product

you're getting the best in the business.

Electro-Voice also sparked a revolution in loudspeaker design more than 25 years ago when we created the proaudio industry's first lightweight, high-output speakers. Today, more than a million EV® lightweight speakers are used around the world, many in places you wouldn't expect such as Notre Dame Stadium, Broadway theaters, and large churches. Nobody has more experience with professional lightweight speakers than Electro-Voice. SxA™ powered loudspeakers are the newest members of our highly successful line of Sx Series™ lightweight speakers, Like the Sx Series, SxA powered loudspeakers demonstrate that we don't just reserve our best innovations for our most expensive concert systems. When the name Electro-Voice is on the box, you know





65 Hz - 20 kHz

Coverage: 65° horizontal, 65° vertical

-35 dBu to 0 dBu for full output

-12 dBu to 0 dBu for full outpu

Shelving; LF ± 6 dB @ 140 Hz

110-130 VAC, 50-60 Hz, or

Powder-coated steel with foam bac

(586 mm x 429 mm x 312 mm)

220-240 VAC, 50-60 Hz

Enclosure material: Polypropylene structural foam

Dimensions (H x W x D): 23.1" x 16.9" x 12.3"

Shipping weight: 47 lbs (21.3 kg)

Maximum SPL: 124 dB



55 Hz - 20 kHz

80° horizontal, 55° vertical

15" (381 mm) DL15BFH

-35 dBu to 0 dBu for full output

-12 dBu to 0 dBu for full output

XLR, XLR + 1/4" phone combo

Shelving; LF ± 6 dB @ 140 Hz

110-130 VAC. 50-60 Hz. or

(625 mm x 437 mm x 333 mm)

220-240 VAC, 50-60 Hz

24.6" x 17.2" x 13.1"

18 mm plywood

49 lbs (22.2 kg)

53 lbs (24.0 kg)

HF ± 4 dB @ 5 kHz

126 dB





Ey	100
Sx.	A 180
Frequency response (-10 dB):	38 Hz - 120 Hz
Maximum SPL:	126 dB
LF amplifier power:	650 W 50 ms burst, 300 W continuous
Line input sensitivity:	-12 dBu to 0 dBu for full output
LF transducer:	18" (450 mm) DL18MT
Voice coil diameter:	2.5" (63.5 mm)
Connectors: Line input: Balanced output: High-pass balanced output:	XLR
Power requirement:	110-130 VAC, 50-60 Hz, or 220-240 VAC, 50-60 Hz 700 W
Enclosure material:	18 mm Plywood
Grille:	Powder-coated steel with foam backing
Dimensions (H x W x D):	31.5" x 21" x 23.5" (800 mm x 533 mm x 596 mm)
Net weight (each):	98 lbs (44.5 kg)
Shipping weight:	102 lbs (46.3 kg)

LF amplifier power: 350 W 10 ms burst, 150 W continuous 350 W 10 ms burst, 150 W continuous 80 W 10 ms burst 50 W continuous 1.25" (31.75 mm) compression driver Powder-coated steel with fiber backing Why they sound so darn good: SxA technical notes

Signal present indicator Mic input Master gain

Line input

Balanced mic. line inputs:

Balanced output:




Amp limiter indicator AC power on indicator LF/HF equalization

and power connector

Line output to additional SxA speakers

The ins and outs of SxA powered loudspeakers.



Frequency controls variable crossover

Master gain

C power switch, fuse.

SxA two-way powered loudspeakers borrow a key technology from Electro-Voice® concert systems: our exclusive Ring-Mode Decoupling (RMD®) technology. RMD identifies and dampens acoustic and mechanical resonances that would color the sound. The result is pure vocal reproduction and the smoothest, most detailed mids available. Thanks to RMD, the sound quality doesn't change at different listening levels.

High-current amplifiers with beefy power supplies are perfectly matched to each SxA driver, "Over-easy" limiters built into each SxA speaker prevent amp clipping from damaging the drivers, and preserve the spectral balance of your sound - even when pushed hard. The amps contain 24-dB-peroctave Linkwitz-Rilev crossovers and customized signal processing to make the speakers sound their best. SxA100 and SxA250 reproduce high frequencies with

the Electro-Voice® DH2010a, one of the best sounding and most reliable drivers available. This pure titanium driver is coupled to our TimePath" phase plug for smooth, extended HF response. Both SxA100 and SxA250 have narrower-than-typical coverage to control room surface reflections and to throw their sound farther, improving intelligibility at the back of the room.

With their intelligent design and well-integrated components and amplifiers. the SxA family of powered loudspeakers deliver beautifully balanced sound in real-world applications.



FLECTRO-VOICE®

12000 Portland Avenue South, Burnsville, Minnesota 55337 U.S.A.




SPECIFICATIONS SUBJECT TO CHANGE WITHOUT NOTICE. ©2001 Telex Communications PA-20600 1/0

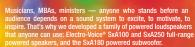


Sx. A Loudspeakers

 $Sx_A = 100$, $Sx_A = 250$, and $Sx_A = 180$ powered loudspeakers



The power to reach your audience.



Everything you need for high-quality sound reinforcement is packed into these self-contained, easy-to-transport-and-set-up systems. There's no separate amplifier rack, no complicated wiring. The SxA100 and 250 full-range speakers include built-in two-channel mixers with mic and line inputs and two-band EQ. Just connect the SxA™ speakers (if you're using more than one), plug in the power, plug in a microphone and maybe a CD player or keyboard, and you're good to go. Whether you're a band on tour, or a salesperson making a presentation, SxA power loudspeakers make it easy to sound your best.



SxA for musicians

No matter what kind of music you play, there's an SxA system that's perfect for what you do. The range, clarity, and projection of SxA powered loudspeakers ensure that the audience hears every note, every nuance of your performance. SxA100 is superb for solo gigs in small-to-medium rooms when you just need reinforcement for your voice, acoustic guitar, or keyboard. For more volume, and warmer, richer lows, you'll want the SxA250. You can always turn an SxA on its side for a self-powered floor monitor. And when you play bigger gigs, add the SxA180 powered subwoofer for chest-pounding bass that fills the space with full-impact sound. With so many uses, you'll never outgrow your SxA powered loudspeakers.



SxA for DJs

SxA powered loudspeakers provide the energy and excitement that dance grooves need, with plenty of power and clarity to cut through crowd noise. Add the SxA180 powered subwoofer to your system for the classic Electro-Voice thundering bass that gets the whole room shakin'. For DJs, the SxA250 is the way to go for rounder, fatter sound and higher output. All SxA systems are easy to setup, tear down, and load out. Convenient pole mounting of the two-ways above the SxA180 sub eliminates the need for separate speaker stands. The SxA family is amazingly compact for a system that sounds so big.

SxA for sound reinforcement

and A/V Sound reinforcement can throw all kinds of different situations at you: a sales presentation in a low-ceiling

meeting room, bingo in a church basement, a wedding reception under an outdoor tent. SxA powered loudspeakers have the flexibility to work in all these venues and many more. Thanks to the SxA family's versatile mounting and flying options, and room-filling performance, your audience won't miss a thing. And legendary EV® reliability means years of trouble-free operation and happy customers.







The audio quality to deliver your best performance.

We put a lot of thought into the design, features, and performance of SxA™ powered loudspeakers. Each one is a precisely matched combination of our own lightweight, powerful amplifiers; well-designed, efficient Electro-Voice® speaker components; and rugged, roadworthy enclosures. The carefully balanced SxA combination of components, electronics, and enclosures delivers full, rich sound, incredible flexibility, and high acoustic output. The ease-of-use, convenience, and durability of SxA powered loudspeakers easily blow away the competition.




Sx A 100

12-inch, full-range powered loudspeaker

Pound for pound, inch for inch, SxA100 is the most versatile powered speaker available. Its 12-inch woofer is perfect at reproducing voices and instruments like guitars and horns. SxA100 has the most compact enclosure of any professional, full-range powered speaker — goes anywhere for performances, presentations, or parties, Large HF horn with 65° x 65° pattern gives SxA100 tremendous projection capability in horizontal or vertical use. TimePath™ phase plug allows response to 25 kHz.

- · Polypropylene structural foam enclosure is extremely strong, yet light.
- . Includes F200 adapters for use as a powered floor monitor, and stand adapter for pole mounting. Can be flown and arrayed using optional Mb
- . Dynamic 350-watt LF and 80-watt HF amplifiers deliver 124 dB maximum output capability.

Two SxA100s (shown in their optional SxZB tote bags) easily fit in the trunk of a car. The tote bags have







Sx = A 250

15-inch, full-range biamped loudspeaker

components, including a cast frame DL 15-inch woofer for higher output

perfect as a floor monitor, or horizontally oriented as a FOH system. The

80° x 55° CD horn gives SxA250 wide coverage, yet provides better

. Tour-grade 18 mm plywood enclosure with Futura™ finish that's

. Handles on top and side of enclosure for easier lifting regardless

. Dynamic 350-watt LF and 80-watt HF amplifiers deliver 126 dB

resistant to dings, and damage, and the effects of weather.

of orientation, Built-in stand adapter for pole mounting.

and warmer lows, Its multi-angle enclosure makes SxA250 more versatile:

A concert-quality speaker disquised as a 49-lb powered system.

SxA250 delivers superb music reproduction with premium EV®

control and longer throw than competitive systems.

. Optional SK1 kit for safe overhead suspension.

output capability.

When your gig is done, just take the

SxA full-range off its mounting pole...



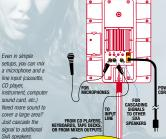




panel/transport dolly...

...then roll everything away. Who needs roadies?

The versatility to fit any application.



Even in simple

CD player

SxA speakers.

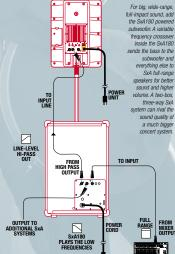
Sx. A 180

18-inch, biamped subwoofer

A direct-radiating, 18-inch Electro-Voice® DL18MT woofer — the same driver that has toured the world in EV concert systems - pushed by 650 dynamic watts delivers legendary, floor-shaking EV bass. While 18-inch subs aren't light and compact, the SxA180 is easy to move thanks to its removable transport dolly.

- Tour-grade 18 mm plywood enclosure with Futura™ finish that's
- resistant to dings, and damage, and the effects of weather. Included 34-inch pole allows mounting of SxA100/250 above
- the 180 sub, eliminating the need for separate speaker stands. Transport dolly covers large storage compartment with ample
- room for mounting pole, cables, and other accessories. Variable active crossover with 24-dB-per-octave filters.











monitors - with amps built in.